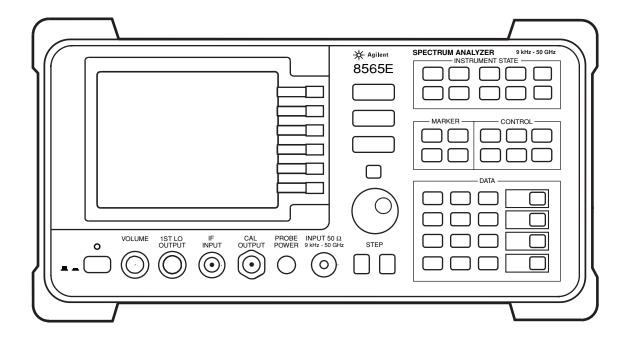


Agilent 8560 E-Series Spectrum Analyzers

Data Sheet

8560E 30 Hz to 2.9 GHz 8561E 30 Hz to 6.5 GHz 8562E 30 Hz to 13.2 GHz 8563E 30 Hz to 26.5 GHz 8564E 30 Hz to 40 GHz 8565E 30 Hz to 50 GHz



Unless noted, all specifications describe the instruments' warranted performance under the following conditions: 5-minute warm-up from ambient conditions, autocoupled controls, digital display, IF ADJ ON, REF LVL CAL adjusted, SECOND IF OUTPUT and 1ST LO OUTPUT terminated in 50 Ω . After a 30-minute warm-up, and over a temperature range of 20 °C to 30 °C, the preselector does not have to

be peaked at each signal of interest; under these conditions factory preselector peak values are sufficient to meet all specifications. Typical performance is nonwarranted. Supplemental characteristics are denoted by "nominal" and "approximately"; these constitute nonwarranted functional performance information derived during the design process and are not tested on a continuing basis.



Frequency Specifications, Agilent 8560 E-Series

Frequency Range

	8560E	8561E	8562E	8563E	8564E	8565E
Internal	30 Hz** to	30 Hz** to	30 Hz** to	30 Hz* to	30 Hz* to	30 Hz* to
Mixing	2.9 GHz	6.5 GHz	13.2 GHz	26.5 GHz	40 GHz	50 GHz
External	18 GHz to	18 GHz to	18 GHz to	18 GHz to	18 GHz to	18 GHz to
Mixing	325 GHz	325 GHz	325 GHz	325 GHz	325 GHz	325 GHz

^{* 8563}E, 8564E, 8565E require Option 006 for operation below 9 kHz.

^{** 8560}E, 8561E, 8562E minimum frequency in AC coupled mode is 100 kHz. In DC coupled mode minimum frequency is 30 Hz.

Frequency Band	Harmonic Mixing Mode (N)
30 Hz to 2.9 GHz	1
2.75 GHz to 6.46 GHz	1
5.86 GHz to 13.2 GHz	2
12.4 GHz to 26.8 GHz	4
26.4 GHz to 31.15 GHz	4
31.0 GHz to 50 GHz	8

Frequency Reference

		Opt. 103
Temperature Stability*	±1 x 10 ⁻⁸	±1x10-6
Aging (per year)	±1 x 10 ⁻⁷	±2x10 ⁻⁶
(per day nom.)	±5 x 10 ^{-10**}	
Initial Achievable Accuracy	±2.2 x 10 ⁻⁸	±1 x 10 ⁻⁶
Short-term warmup		
accuracy factors (nominal)		
5 minute	±1 x 10 ⁻⁷	
15 minute	±1 x 10 ⁻⁸	

 $^{^*}$ $\,$ -10 °C to +55 °C, referenced to 25 °C $\,$

Frequency Readout Accuracy

(Start, Stop, Center, and Marker frequency functions)

Span > 2 MHz x N* \pm (freq readout x freq ref accuracy**

+5% x span +15% x RBW +10 Hz)

 $Span \leq 2 \ MHz \ x \ N^* \qquad \ \pm (freq \ readout \ x \ freq \ ref \ accuracy^{**}$

+1% x span +15% x RBW +10 Hz)

Frequency Counter Accuracy

i requestey obusites A	ouracy
Marker Count Accuracy	±(marker freq x freq ref
$(S/N \ge 25 dB)$	accuracy* +2 Hz x N ***
	+1 LSD of counter)
Accuracy at 1 GHz	±225 Hz (5 minute warmup)**
(25 °C, 1 yr aging, marker	±135 Hz (15 minute warmup)**
resolution = 1 Hz)	±3003 Hz (Option 103)
Delta Count Accuracy	±(delta freq x freq ref accuracy*
$(S/N \ge 25 dB)$	+ 4 Hz x N ***+2 LSD)
Counter Resolution	Selectable from 1 Hz to 1 MHz

Frequency reference accuracy = aging x time since last adjustment + initial achievable accuracy + temperature stability

Frequency Span

Range	0, 100 Hz to full span
	(100 Hz x N* when using
	external mixers)
Accuracy	

Accuracy

 $\begin{aligned} & \text{Span} > 2 \text{ MHz x N}^* & \pm 5\% \\ & \text{Span} \le 2 \text{ MHz x N}^* & \pm 1\% \end{aligned}$

^{**} after 7-day warmup

^{*} N = harmonic mixing mode number

^{**} Frequency reference accuracy = aging x time since last adjustment + initial achievable accuracy + temperature stability

^{**} Short term warmup accuracy factors have been included in this calculation.

^{***} N = harmonic mixing mode number

^{*} N = harmonic mixing mode number

^{**} Frequency reference accuracy = aging x time since last adjustment + initial achievable accuracy + temperature stability

Frequency Specifications, continued

Sweep Time

D	_	-	~	_
n	a	ш	u	u

Span = 0 Hz $50 \mu s$ to 6000 s

Span ±100 Hz

RBW ≥ 300 Hz 50 ms to 2000 s $RBW \le 100 Hz$ 50 ms to 100 ks

Accuracy (Span = 0 Hz)

Sweep time ≥ 30 ms ±1% (digitized trace data) Sweep time < 30 ms ±10% (analog trace data)

(non-Option 007)

Sweep time < 30 ms ±0.1% (digitized trace data)

(Option 007*)

Sweep Trigger delayed, free run, single, line, video, external

Resolution Bandwidth

Range (-3 dB) 1 Hz to 1 MHz in a 1, 3, 10 sequence

and 2 MHz (3 MHz at -6 dB)

Option 103 10 Hz to 1 MHz in a 1, 3, 10 sequence

and 2 MHz (3 MHz at -6 dB)

Accuracy 1 Hz to 300 kHz ±10%

±25% 1 MHz

2 MHz +50%, -25%

Selectivity (-60 dB/-3 dB BW ratio)

 $RBW \geq 300 \; Hz$ < 15:1 $RBW \le 100 Hz$ < 5:1

Video Bandwidth 1 Hz to 3 MHz in a 1, 3, 10 sequence

Range

Noise Sidebands (see figure 1)

Center Frequency ≤ 1 GHz

Offset		Opt. 103
100 Hz	\leq 88 dBc/Hz*	\leq 70 dBc/Hz*
1 kHz	\leq 97 dBc/Hz*	\leq 90 dBc/Hz*
10 kHz#	\leq 113 dBc/Hz**	\leq 113 dBc/Hz**
30 kHz#.###	\leq 113 dBc/Hz***	\leq 113 dBc/Hz***
100 kHz##	≤ 117 dBc/Hz****	\leq 117 dBc/Hz****

^{*} Add 5.2 x ((f/1 GHz)-1) for f > 1 GHz and $f \le 2.9$ GHz

RBW ≥ 3k or Span >745 kHz

Not specified at 30 kHz offset for 8564E and 8565E

Residual FM

(zero span, 10 Hz RBW)) $< 1 \text{ Hz pk-pk x N}^* \text{ in 20 ms}$

 $< 0.25 \text{ Hz pk-pk x N}^* \text{ in 20 ms}$

(typical)

Option 103 $< 10 \text{ Hz pk-pk x N}^* \text{ in 20 ms}$

N = harmonic mixing mode number

Frequency reference accuracy = aging x time since last adjustment + initial

achievable accuracy + temperature stability

^{*} Option 007 extends digitized trace data capability to sweep times < 30 ms.

^{**} Add 2.5 x ((f/1 GHz)-1) for f >1 GHz and f \leq 2.9 GHz *** Add 3.0 dB x ((f/1 GHz)-1) for f >1 GHz and f \leq 2.9 GHz

^{****} Add 2 dB for f >1 GHz and f \leq 2.9 GHz # RBW \leq 1k or Span \leq 745 kHz

Amplitude Specifications, Agilent 8560 E-Series

Range Displayed Average Noise Level to +30 dBm

Maximum Safe Input Level

 $\begin{array}{lll} \mbox{Average Continuous Power} & +30 \mbox{ dBm (1 W,} \\ & \mbox{input attn} \geq 10 \mbox{ dB)} \\ \mbox{Peak Pulse Power} & +50 \mbox{ dBm (100 W,} \end{array}$

 $(\le 10 \ \mu s \ pulse \ width, \ input \ attn \ge 30 \ dB)$

< 1% duty cycle)

Maximum DC Input Voltage

 $\begin{array}{c} \text{DC coupled} & \pm 0.2 \text{ Vdc} \\ \text{AC coupled} & \pm 50 \text{ Vdc} \end{array}$

1 dB Gain Compression

Maximum power at mixer =

input power (dBm) – input attenuation (dB) 10 MHz to 2.9 GHz -5 dBm 2.9 GHz to 6.46 GHz +0 dBm* 6.46 GHz to 26.8 GHz

26.8 GHz to 50 GHz +0 dBm (nominal)

* 8561E: -3 dBm

Displayed Average Noise Level (DANL) (see figure 2)

(0 dB attenuation, 1 Hz resolution bandwidth*)

(8560E	8561E	8562E	8563E	8564E, 8565E
30 Hz**	≤ 90 dBm				
1 kHz**	≤ 105 dBm				
10 kHz	≤ 120 dBm				
100 kHz	≤ 120 dBm				
1 MHz to 10 MHz	≤ 140 dBm				
10 MHz to 2.9 GHz	≤ 149 dBm	≤ 145 dBm	≤ 151 dBm	≤ 151 dBm	≤ 145 dBm
2.9 GHz to 6.46 GHz		≤ 145 dBm	≤ 148 dBm	≤ 148 dBm	≤ 147dBm
6.46 GHz to 13.2 GHz			≤ 145 dBm	≤ 145 dBm	≤ 143 dBm
13.2 GHz to 22.0 GHz				≤ 140 dBm	≤ 140 dBm
22.0 GHz to 26.8 GHz				≤ 139 dBm	≤ 136 dBm
26.8 GHz to 31.15 GHz					≤ 139 dBm
31.15 GHz to 40 GHz					≤ 130 dBm
40 GHz to 50 GHz					≤ 127 dBm

^{*} For Option 103, degrade DANL by 10 dB

^{** 8563}E, 8564E, 8565E require Option 006 for operation below 9 kHz.

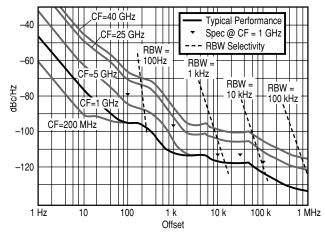


Figure 1. Noise sidebands normalized to 1 Hz BW versus offset from carrier.

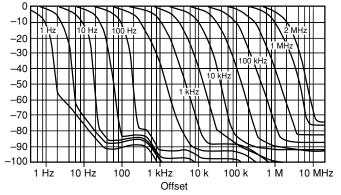


Figure 2. Typical on-screen dynamic range versus offset from 1 GHz center frequency for all RBWs (mixer level = -10 dBm).

Dynamic Range (see figure 3)

Compression to Noise*	8560E	8561E	8562E	8563E	8564E, 8565E
10 MHz to 2.9 GHz	> 146 dB	> 140 dB	> 146 dB	> 144 dB	> 145 dB
2.9 GHz to 6.46 GHz		> 142 dB	> 148 dB	> 148 dB	> 147 dB
6.46 GHz to 13.2 GHz			> 142 dB	> 142 dB	> 140 dB
13.2 GHz to 22.0 GHz				> 137 dB	> 137 dB
22.0 GHz to 26.8 GHz				> 136 dB	> 133 dB
26.8 GHz to 31.15 GHz					> 139 dB
31.15 GHz to 40 GHz					> 130 dB
40 GHz to 50 GHz					> 127 dB

^{* (1}dB compression - DANL) For Option 103, degrade compression to noise dynamic range by 10 dB.

Signal to Distortion

Harmonic*	8560E	8561E	8562E	8563E	8564E, 8565E
20 MHz to 1.45 GHz	> 95 dB	> 88.5 dB	> 95 dB	> 94 dB	> 92 dB
1.45 GHz to 2 GHz		> 98.5 dB	> 111.5 dB	> 111.5 dB	> 111 dB
2 GHz to 3.25 GHz		> 119 dB	> 119 dB	> 119 dB	> 113.5 dB
3.25 GHz to 6.6 GHz			> 117.5 dB	> 117.5 dB	> 111.5 dB
6.6 GHz to 11 GHz				> 115 dB	> 110 dB
11 GHz to 13.4 GHz				> 114.5 dB	> 108 dB
13.4 GHz to 15.6 GHz					> 109.5 dB
15.6 GHz to 20 GHz					> 105 dB
20 GHz to 25 GHz					> 103.5 dB

 $^{^{*}}$ 0.5 x (SHI - DANL at 2 x input frequency) For Option 103, degrade harmonic (SHI) dynamic range by 5 dB.

Intermodulation*	8560E	8561E	8562E	8563E	8564E, 8565E
10 MHz to 2.9 GHz 2.9 GHz to 6.46 GHz 6.46 GHz to 13.2 GHz 13.2 GHz to 22.0 GHz	> 108 dB	> 103 dB > 107 dB	> 108 dB > 108.5 dB > 101.5 dB	> 107 dB > 108.5 dB > 101.5 dB > 98 dB	> 104 dB > 108 dB > 100 dB > 98 dB
22.0 GHz to 26.8 GHz 26.8 GHz to 31.15 GHz 31.15 GHz to 40 GHz 40 GHz to 50 GHz			,	> 97.5 dB	> 95.5 dB > 101 dB (nominal) > 95 dB (nominal) > 93 dB (nominal)

 $^{^{\}ast}$ 0.67 x (T0I - DANL) For Option 103, degrade intermodulation (T0I) dynamic range by 6.67 dB.

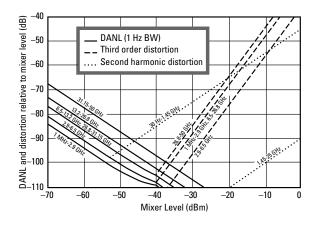


Figure 3. Agilent 8560E family nominal dynamic range

Spurious Responses General Spurious Responses

(Mixer level -40 dBm) < $(-75 + 20 \times \log N) \text{ dBc}$

Second Harmonic Distortion

Mixer Level	Distortion	SHI	
–40 dBm	≤ 79 dBc*	+39 dBm*	
-10 dBm**	≤ 85 dBc**	+75 dBm**	
–10 dBm	≤ 100 dBc	+90 dBm	
–10 dBm	≤ 90 dBc	+80 dBm	
–10 dBm	≤ 90 dBc	+80 dBm	
	–40 dBm –10 dBm** –10 dBm –10 dBm	-40 dBm ≤ 79 dBc* -10 dBm** ≤ 85 dBc** -10 dBm ≤ 100 dBc -10 dBm ≤ 90 dBc	$ \begin{array}{llllllllllllllllllllllllllllllllllll$

^{* 8561}E: distortion -72 dBc, SHI +32 dBm

Third Order Intermodulation Distortion

(Two −30 dBm signals, ≥ 1 kHz apart)	Mixer Level	Distortion	TOI
20 MHz to 2.9 GHz	–30 dBm each	≤ 82 dBc*	+11 dBm
2.9 GHz to 6.46 GHz	–30 dBm each	≤ 90 dBc	+15 dBm
6.46 GHz to 26.8 GHz	–30 dBm each	≤ 75 dBc	+7.5 dBm
26.8 GHz to 50 GHz	–30 dBm each	≤ 85 dBc (nominal)	+12.5 dBm (nominal)

 $^{^{\}ast}~8561E\,{-}78~dB$ distortion with two ${-}30~dBm$ signals, 9 dBm T0I

Image Responses	Mixer Level	Mixer Level		
10 MHz to 26.8 GHz	–10 dBm	−80 dBc		
26.8 GHz to 50 GHz	–30 dBm	−60 dBc		

Multiple and Out-of-band Responses	Mixer Level	
10 MHz to 26.8 GHz	–10 dBm	−80 dBc
26.8 GHz to 50 GHz	–30 dBm	−55 dBc

Residual Responses

 \leq 90 dBm, for the range from 200 kHz to 6.46 GHz, no input signal, 0 dB input attenuation

Display Range

Viewing Areaapproximately 7 cm (V) \times 9 cm (H)Scale Calibration 10×10 divisionsLog Scale10, 5, 2, 1 dB per division

Linear Scale 10% of reference level per division

Scale Fidelity

-	Incremental	Maximum
Log Range	0 to -90 dB	0 to -90 dB
RBW >= 300 Hz	$\pm 0.1 \text{ dB/dB}$	±0.85 dB
RBW <= 100 Hz	$\pm 0.2 \text{ dB}/2 \text{dB}$	±0.85 dB*
Linear Range	±3% of reference level	

 $^{^{\}ast}\,$ maximum for 0 to -100 dB is ± 1.5 dB

^{**8561}E: mixer level -20 dBm, distortion -72 dBc, SHI +52 dBm

Reference Level Range Log, adjustable in 0.1 dB steps

Linear, adjustable in 1% steps

30 Hz to 31.15 GHz 2.2 μ V to 7.07 V 31.15 GHz to 50 GHz 3.98 μ V to 7.07 V

Frequency Response in dB, 10 dB input attenuation, dc coupled

relative/typical relative/absolute**/typical absolute***

	8560E	8561E	8562E	8563E	8564E, 8565E
100 MHz to 2 GHz	0.7/0.7//		0.9/0.8//	1.0/0.8//	0.9/0.8//
30 Hz* to 2.9 GHz	1/0.8/1.5/1.0	1.0/0.7/1.75/1.0	1.25/0.8/1.8/1.0	1.25/0.8/1.8/1.0	1.0/0.8/1.5/1.0
2.9 GHz to 6.46 GHz		1.5/1.1/2.5/1.5	1.5/1.1/2.5/1.5	1.5/1.0/2.4/1.5	1.7/1.4/2.6/1.8
6.46 to 13.2 GHz			2.2/1.5/2.9/2.0	2.2/1.5/2.9/2.0	2.6/2.2/3.0/2.8
13.2 to 22 GHz				2.5/1.5/4.0/2.5	2.5/2.5/4.0/3.5
22 to 26.8 GHz				3.3/2.2/4.0/2.5	3.3/2.2/4.5/4.0
26.8 to 31.15 GHz					3.1/2.9/4.0/3.0
31.15 GHz to 40 GHz (8564E)					2.6/2.4/4.0/3.2
31.15 GHz to 50 GHz (8565E)					3.2/3.0/4.0/4.0

^{*} Operation below 9 kHz requires Option 006.

Band Switching Uncertainty

 $\pm 1~dB$ (added to relative frequency response for betweenband measurements)

Calibrator Output

300 MHz x (1 \pm frequency reference accuracy*) at -10 dBm ± 0.3 dB

Input Attenuator

Switching Uncertainty (referenced to 10 dB attenuation) 30 Hz to 2.9 GHz for 20 to 70 dB settings of input attenuator: \pm .6 dB/10 dB step, 1.8 dB maximum Repeatability \pm 0.1 dB (nominal)

IF Gain Uncertainty

 $\pm 1~\text{dB}$ (0 to -80~dBm reference levels with 10 dB input attenuation)

IF Alignment Uncertainty

 ± 0.5 dB (additional uncertainty only when using 300 Hz RBW)

Resolution Bandwidth Switching Uncertainty

±0.5 dB (relative to 300 kHz RBW)

^{**} Absolute flatness values referenced to 300 MHz CAL OUT

^{***} Typical values at 25°C

 $^{^{*}}$ Frequency reference accuracy = aging x time since last adjustment + initial achievable accuracy + temperature stability

Pulse Digitization Uncertainty

(pulse response mode, PRF >720/sweep time)

	Log	Linear
RBW ≤ 1 MHz RBW = 2 MHz	< 1.25 dB pk-pk < 3 dB pk-pk	< 4% of ref level
Standard Deviation (RBW < 1 MHz)	o ab pa pa	< 0.2 dB (nominal)

Time-gated Spectrum Analysis

Gate Delay*Edge ModeLevel ModeRange3 μ s to 65.535 ms \leq 0.5 μ sResolution1 μ sAccuracy \pm 1 μ s

(From GATE TRIGGER INPUT to positive edge of GATE OUTPUT)

Gate Length

Range 1 μs to 65.535 ms

 $\begin{array}{ll} \text{Resolution} & \quad 1 \; \mu \text{s} \\ \text{Accuracy} & \quad \pm 1 \; \mu \text{s} \\ \end{array}$

(From positive edge to negative edge of GATE OUTPUT)

Delayed Sweep

Trigger Modes Free Run, Line, External, Video

Range

Non-Option 007* $+2 \mu s$ to +65.535 ms Option 007, sweep time < 30 ms -9.9 ms to +65.535 ms

sweep time \geq 30 ms +2 μ s to +65.535 ms

 $\begin{array}{ll} \mbox{Resolution} & 1 \ \mu s \\ \mbox{Accuracy} & \pm 1 \ \mu s \end{array}$

Demodulation

Spectrum Demodulation

Modulation type AM and FM

Audio output Speaker and phone jack

with volume control

Marker Pause Time 100 ms to 60 s (nominal)

 $^{^{*}}$ Up to 1 μs jitter due to 1 μs resolution of gate delay clock

^{*} Up to 1 µs jitter due to 1 µs resolution of gate delay clock

Inputs/Outputs, Agilent 8560 E-Series

(All values are nominal)

Front Panel Connectors

iii iiiput	
8560E, 8561E, 8562E, 8563E	Type N female, 50 Ω
(Option 026, 8563E only)	APC 3.5 mm male, 50 Ω
8564E, 8565E	APC 2.4 mm male, 50 Ω

VSWR (≥ 10 dB atten)

30 Hz to 2.9 GHz < 1.5:1 dB 2.9 GHz to 50 GHz < 2.3:1 dB

LO Emission Level

DE Innut

(average with 10 dB atten) \leq 80 dBm

 $\begin{array}{ll} \textbf{IF Input} & \text{SMA female, 50 } \Omega \\ \text{Frequency} & 310.7 \text{ MHz} \\ \text{Full Screen Level} & -30 \text{ dBm} \\ \text{Gain Compression} & -23 \text{ dB} \end{array}$

First LO Output SMA female, 50Ω Frequency $3.000 - 6.8107 \text{ GHz}^*$ Amplitude $+16.5 \text{ dBm } \pm 2.0 \text{ dB}^*$

Cal OutputBNC female, 50Ω Probe Power+15 Vdc, -12.6 Vdc, andGnd (150 mA max each)

Rear Panel Connectors

Earphone	Subminiature mono jack,
	0.2 W into 4 Ω

10 MHz REF In/Out Shared BNC female, 50 Ω Output Freq Accuracy \pm (10 MHz x freq ref

accuracy)

 $\begin{array}{lll} \text{Output Amplitude} & 0 \text{ dBm} \\ \text{Input Amplitude} & -2 \text{ to +10 dBm} \\ \textbf{Video Output} & \text{BNC, 50 } \Omega \\ \end{array}$

Amplitude (RBW \geq 300 Hz) 0 to +1 V full scale

LO Sweep Frequency Analog Voltage Output

(LO Sweep or V/GHz function selectable from the front

panel, BNC female, 120 Ω)

LO Sweep Output 0 to 10 V (no load) **Frequency Analog Voltage Output** (internal mixer mode)

Output ramp voltage proportional to start and stop

frequencies.

Transfer Function: 0.5 V/GHz **0.5 V/GHz Output** (external mixer mode)

Output ramp voltage proportional to LO frequency:

(LO = 3 to 6.8107 GHz)

Transfer Function: (1.5 V/GHz x LO frequency (GHz)

-0.2054) ± 50 mV (typ)

Blanking/Gate

Output Shared BNC female, 50 Ω

Blanking Mode

During Sweep Low TTL Level
During Retrace High TTL level

Gate Mode

Gate On High TTL level
Gate Off Low TTL level

External/Gate

Trigger Input Shared BNC female, $> 10 \text{ k}\Omega$

Settable to high TTL or low TTL

GPIB IEEE-488 bus connector

Interface Functions SH1, AH1, T6, L4, LE0, RL1, PP1,

DC1, DT1, C1, C28, TE0, SR1

Direct Printer Output Supports HP 3630A PaintJet

printer, HP 2225A ThinkJet printer

Direct Plotter Output Supports HP 7225A/7440A/

7470A/7475A/7550A

 $^{^{\}ast}\,$ Option 002: 3.9107 to 6.8107 GHz, +14.5 dBm ± 3.0 dB

Options

Option 001 Second IF output, Agilent 8560 Series (all values are nominal)

3 dB bandwidth NF conversion gain	8560E	8561E	8562E	8563E	8564E,8565E
30 Hz to 2.9 GHz*	> 25 MHz 24 dB 1.2 dB	> 25 MHz 25 dB -6.5 dB	> 25 dB 20 dB -1.2 dB	> 25 MHz 25 dB -1.2 dB	>25 MHz 28 dB -1.2 dB
2.9 GHz to 6.5 GHz		> 30 MHz 26 dB -1 dB	> 30 MHz 22 dB -3 dB	> 30 MHz 22 dB -1 dB	>30 MHz 23 dB -1 dB
6.5 GHz to 13.2 GHz			> 37 MHz 26 dB -5.7 dB	> 37 MHz 26 dB -5.7 dB	>37 MHz 28 dB -5.7 dB
13.2 GHz to 22 GHz				> 45 MHz 30 dB -8 dB	> 45 MHz 32 dB -8 dB
22 GHz to 26.8 GHz				> 45 MHz 32 dB -8 dB	> 45 MHz 35 dB -8 dB
26.8 GHz to 31.15 GHz					> 25 MHz 28 dB -9 dB
31.15 GHz to 40 GHz					> 25 MHz 38 dB –19 dB
40 GHz to 50 GHz					> 25 MHz 42 dB -23 dB

^{*} DC coupled for frequencies below 100 kHz. Option 006 required for operation below 9 kHz in 8563E, 8564E, 8565E.

Options, continued

Option 002 Built-in Tracking Generator* (8560E only)

Frequency Specifications

Frequency Range 300 kHz to 2.9 GHz

Accuracy

±(frequency reference After Peaking

accuracy x tuned frequency

+5% x span + 295 Hz)

Tracking Drift (nominal) Usable in 1 kHz RBW

> after 5-minute warm-up, usable in 300 Hz RBW

after 30-minute warm-up.

Minimum RBW 300 Hz**

Amplitude Specifications

Output Level -10 dBm to +1 dBm

(10 dBm to +2.8 dBm typical)

Resolution 0.1 dB

Accuracy

Vernier $\pm 0.20 \text{ dB/dB}, \pm 0.5 \text{ dBm}$

max (25 °C ±10 °C)

Absolute ±0.75 dB Level Flatness ±2.0 dB

Effective Source Match 1.92:1 (nominal)

Total Absolute Accuracy ±3.25 dB

Spurious Output (at +1 dBm output power)

Harmonic Spurious -25 dBc

Non-harmonic Spurious

-27 dBc 300 kHz to 2.0 GHz 2.0 GHz to 2.9 GHz -23 dBc LO Feedthrough -16 dBm

(3.9 GHz to 6.8 GHz)

Residuals (RF-Power-Off) -78 dBm

(300 kHz to 2.9 GHz

Dynamic Range

TG Feedthrough***

300 kHz to 1 MHz -95 dBm 1 MHz to 2.7 GHz -115 dBm 2.7 GHz to 2.9 GHz -110 dBm

Dynamic Range****

300 kHz to 1 MHz 96 dB 1 MHz to 2.7 GHz 116 dB 2.7 to 2.9 GHz 111 dB **Power Sweep** 10 dB range, 0.1 dB resolution

Inputs/Outputs

RF Output (front panel) Type-N female, 50 W

(nominal)

Maximum Safe Reverse Level +30 dBm, ±30 Vdc

External ALC Input BNC female, use with (rear panel) negative detector

Option 002 deletes millimeter external mixer capability (Second IF input is deleted)

Tracking generator not usable with resolution bandwidths $\leq \! 100 \; \text{Hz}$

Leakage measured with maximum power into 50 Ω and with 50 W on RF input

****Difference between maximum power output and tracking generator

Environmental Specifications, Agilent 8560 E-Series

Per MIL-T-28800, Type III, Class 3*, Style C

0 1		4.	
I al	п	hration	Interval
vai	п	vialivii	HILGIVA

Altitude

Transit Drop

8560E, 8561E, 8562E, 8563E 2 years 8564E, 8565E 1 year

Warm-up Time 5-minutes in ambient

conditions

-10 °C to +55 °C (oper-**Temperature**

ating); -51 °C to +71 °C

(not operating)

95% @ 40 °C for 5 days **Humidity Rain Resistance** Drip-proof at 16 liters/

hour/sq. ft.

15,000 ft. (operating),

50,000 ft. (non-

operating) Pulse Shock (half sine) 30 g for 11ms duration

> 8-inch drop on six faces and eight

corners

Electromagnetic Compatibility Conducted and radiated

interference in compliance with CISPR Pub. 11 (1990). Meets Mil-STD-461C, part 2, with certain exceptions.

Power Requirements

115 VAC operation: 90 to 140 V rms, 3.2 A rms max, 47 to 440 Hz 230 VAC operation: 180 to 250 V rms,

1.8 A rms max,

47 to 66 Hz

Maximum Power Dissipation

8560E, 8561E, 8562E, 8563E

8564E, 8565E

Audible Noise (nominal)

Dimensions (w/o handle, cover)

Weight (nominal)

8560E, 8561E, 8562E, 8563E

8564E, 8565E

180 W 260 W

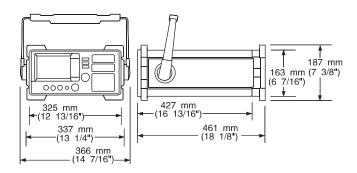
< 5.0 Bels power at room temp (ISO DP7779)

337 mm W x 187 mm H

x 461 mm D

20 kg (44 lbs) 21 kg (46 lbs)

^{* 8564}E, 8565E; Class 5



Agilent Technologies' Test and Measurement Support, Services, and Assistance

Agilent Technologies aims to maximize the value you receive, while minimizing your risk and problems. We strive to ensure that you get the test and measurement capabilities you paid for and obtain the support you need. Our extensive support resources and services can help you choose the right Agilent products for your applications and apply them successfully. Every instrument and system we sell has a global warranty. Support is available for at least five years beyond the production life of the product. Two concepts underlie Agilent's overall support policy: "Our Promise" and "Your Advantage."

Our Promise

"Our Promise" means your Agilent test and measurement equipment will meet its advertised performance and functionality. When you are choosing new equipment, we will help you with product information, including realistic performance specifications and practical recommendations from experienced test engineers. When you use Agilent equipment, we can verify that it works properly, help with product operation, and provide basic measurement assistance for the use of specified capabilities, at no extra cost upon request. Many self-help tools are available.

Your Advantage

"Your Advantage" means that Agilent offers a wide range of additional expert test and measurement services, which you can purchase according to your unique technical and business needs. Solve problems efficiently and gain a competitive edge by contracting with us for calibration, extra-cost upgrades, out-of-warranty repairs, and on-site education and training, as well as design, system integration, project management, and other professional services. Experienced Agilent engineers and technicians worldwide can help you maximize your productivity, optimize the return on investment of your Agilent instruments and systems, and obtain dependable measurement accuracy for the life of those products.

For more assistance with your test and measurement needs go to

www.agilent.com/find/assist

Or contact the test and measurement experts at Agilent Technologies

(During normal business hours)

United States:

(tel) 1 800 452 4844

Canada:

(tel) 1 877 894 4414 (fax) (905) 206 4120

Europe:

(tel) (31 20) 547 2000

Japan:

(tel) (81) 426 56 7832 (fax) (81) 426 56 7840

Latin America:

(tel) (305) 267 4245 (fax) (305) 267 4286

Australia:

(tel) 1 800 629 485 (fax) (61 3) 9272 0749

New Zealand:

(tel) 0 800 738 378 (fax) 64 4 495 8950

Asia Pacific:

(tel) (852) 3197 7777 (fax) (852) 2506 9284

Product specifications and descriptions in this document subject to change without notice.

Copyright © 2000 Agilent Technologies Printed in USA 08/2000 5965-8078E

